

Quality of life since 1825



Furniture 2024-25

To the most important room in the home

## A room for enjoyment

The bathroom has become one of the most important rooms in the home. It needs to be functional and practical for the entire family, and it has to have plenty of storage space.

At the same time, however, it must also be accommodating – a delightful space for care, consideration and recovery. A place where you want to take your time.

A bathroom that meets all these requirements while resisting the effects of heat, moisture and water, makes high demands on its furnishings. Gustavsberg has been manufacturing porcelain goods since 1825 and sanitary products for the bathroom since 1939.

So you can feel confident that our products maintain a high level of quality, meet tough demands regarding sustainability and are backed by spare parts and supplementary products that will be available for years to come.









# Which colour are you?

Grey and white are the most common colours in the bathroom, but the Artic and Graphic furniture units are available in other colours, too. You can't go wrong with grey and white; they stand the test of time and can easily be combined with replaceable products. But as you can see, our modern, fresh and carefully selected furniture colours also have a timeless slant. We want you to enjoy your new bathroom for many, many years to come.





According to Swedish architectural designer Daniel Heckscher, bathrooms are the most complex room in the home when it comes to materials and shapes. "It's one big mix of hard and cold materials – that come into contact with something soft," he says.

# THINKING BIG ON A SMALL SURFACE

Guest toilets tend to be rooms where we don't have too much space to play with. They don't have to be waterproofed like a wet room, and we can use expressive materials, with paint or wallpaper and also with the floor.

#### DANIEL'S FAVOURITE COLOUR

"Pink is one of my favourite colours, bar none. It provides a very wide and inviting spectrum to work with, as yellow-pink slowly matures and slides into apricot, bright pink, right across the spectrum to burgundy, heavy autumn leaves and russet terracotta. The body should be able to relax in the bathroom, with no stress about brushing your teeth or whatever else you

are doing, so I think pink, or peach, is a wonderful option." You can find more of Daniel's tips on materials, shapes and – most importantly – colour at qustavsberg.com.

#### DANIEL HECKSCHER

Architectural designer Education: IED Milan and Konstfack, Stockholm.

### Artic

Artic makes it easy to furnish the entire bathroom with a consistent design and feeling. Artic furniture is made in Finland using local materials and generating the least possible environmental impact. The result is a smart series of bathroom furniture with a little more Finnish "sisu" (inner strength) than the average ...



#### WALL CABINET

Wall cabinets create a fully furnished feeling. You can display trinkets on top and conceal storage compartments behind the doors. Add in a pair of support legs to underline the furnished look even more.



The washbasins for Artic washstands extend slightly beyond the underlying furniture unit, and the slim, tight profile makes it look like the porcelain is resting weightlessly on the stand. The counter top washbasins are available in glossy white, matt white or matt black glaze.





#### MIRROR CABINET

There is an integrated electrical socket inside the Artic mirror cabinet. Other smart details include a practical knick-knack magnet and a magnifying mirror. The lighting rail above the cabinet provides effective yet soft lighting. The lighting beneath the cabinet generates ambience and a sense of well-being morning, noon and night. The frosted bottom edge of the mirror neatly conceals fingerprints.

### TALL CABINET

to make full use of the height of your bathroom.
And with this depth, you have even more space for storage, without cutting back on floor space – or the sense of well-being.



#### STRIPPED DOWN DESIGN

The Artic cabinet frame features a straight, stripped-down look that raises the stylishly recessed drawers and doors to the level of authentic design elements. A consistent colour in the cabinet frame, doors and drawer fronts imbues the bathroom with a uniform colour spectrum. All surfaces are resistant to wear, tear and humid environments.



#### **Artic colours**

No matter which shade you choose for your furniture, the cabinet frame, doors and drawer fronts are all available in the same colour, creating a bathroom in a consistent colour spectrum.

Peach is more obvious, creating bathrooms with personality and warmth.

Black ash veneer is both a colour and an emotion. The structure of the wood delights the fingertips and changes expression depending on how the light strikes it, bringing each furniture unit to life.

Ash grey blends seamlessly into most settings, generating a sense of timeless elegance and quality.

White is a classic bathroom colour, a safe choice that matches most settings.

Black + white! The washbasin for the Artic washstand is available with sober matt white, classic glossy white or in dramatic matte black glaze. All three are possible to combine with the color you want on your Artic furniture.







ELECTRICAL SOCKET INSIDE THE MIRROR CABINET The discreet electrical socket is protected from moisture – but located just where you need it the most.



MAGNIFYING MIRROR Any self-respecting bathroom cabinet needs a magnifying mirror. You can place this one wherever it will be most useful. And the knick-knack magnet keeps the "good to have" things close at hand.



FORM IS FUNCTION
The frosted edging spirits away
fingerprints. The lighting below
the mirror cabinet ramps up the
ambience.

# Artic Peach





GENEROUS BASINS
The washbasin bowl has
been designed to catch
splashes when you use it,
and extends a little way
outside the furniture units to
keep them from getting wet.
The overflow drain has also
been rendered "invisible",
simply by positioning it on
the user's side.





SMART BOTTOM VALVE
The Easy Clean bottom valve
makes thorough cleaning and
good hygiene simple. Supplied
as standard with a chrowith
plug. However, a matt black
plug – to match the matt black
washbasin – is available as an
optional extra.



# BLACK + WHITE! A classic color combination in the interior design world. With black and white you create exciting contrasts in your bathroom. Furniture and washbasins in white and black are included in this brochure. On our website you will find many more products in black or white, such as toilets, showers, faucets, bathtubs, and bathroom accessories. Welcome to visit gustavsberg.com

NO MORNING WAIT Two mixers fitted side by side in a 1000 or 1200 mm washbasin cut waiting times to brush teeth in the morning.





# LIGHT The interior of all drawers can be fitted with sensor-controlled lighting. This can also be fitted under the furniture units themselves for an attractive lighting solution in the bathroom.



# LEG FRAME The furniture units can be fitted with a leg frame in a matching, cultured design. The effect is imwithiate, adding a more furnished feeling to the bathroom. Choose between black and white. The leg frame is primarily a design element and to secure the water and drain connections, the bathroom furniture units are always fastened to the walls.





■ STORE VERTICALLY
The tall cabinet is
available in two different
widths and two different
depths to suit precisely
your bathroom and your
storage requirements.
The insides of the doors
feature smart shelves
which make it easier to
access bottles, jars and
the like.



THE BEUTIFUL ON DISPLAY The wall cabinets present plenty of surface area as well – ideal for pot plants, for example, or for displaying decorative items. The wall cabinets are also available in two depths, just like the tall cabinets.

MAXIMUM STORAGE
Smart design allows you to
make use of the full depth
of the drawer and provides a
complete overview. The drawer
divider keeps things in order,
while the soundproofing mats
in the bottom make life in the
bathroom a little quieter and
more pleasant. No matter what
colour you choose for your
furniture, the interior of the
washstand drawers is always
black to convey small, secret
sense of true luxury.





#### **Artic Small**

Artic Small is a range of furniture with a slim width design, ideal for small, compact or asymmetric toilets. The concept is "mini" – but with the same high levels of quality, design and ambition as the products in our standard Artic range. The units are made of bathroom-class material for humid environments features cabinet frame and door in the same colour.

The doors are fitted with a "soft close" system, which gives them a gentle, luxurious feel. The cabinet is designed for wall mounting, leaving the floor clear to facilitate cleaning – an important consideration, particularly in small bathrooms.

Artic Small makes small bathrooms a little sweeter and brighter.

THINK "ON THE WALL" In small bathrooms, where surface space is at a premium, it's a good idea to hang fixtures and furnishings on the wall. For this rea son, we are now launching a wall-mounted soap pump holder in a no-frills design. It is available in matt black or chrome and is intended for fitting using strong, double-sided tape. The holder naturally works just as well in the shower as above the worktop.



BACKLIT MIRROR In conjunction with Artic Small, Gustavsberg is launching a backlit mirror, whose width perfectly matches that of the Artic Small washbasin. Of course, it also works well in other bathrooms and is IP44 classified.



SAME COLOURS
AS ARTIC
The furniture units are
available in four colours - the same ones
as in the standard
Artic range for larger
bathrooms. All Gustavsberg knobs and
handles can be used
with Artic Small.

LEFT OR RIGHT
The sink is available in
matt black, matt white
or glossy white porcelain, with the basin to
the right or to the left,
which ever fits best in
your small bathroom.
The Artic Small sink
is also possible to
mount on the wall
without any cabinet.



### Graphic

Graphic presents daintier dimensions than most other bathroom furniture units. Our fundamental idea when creating this range was 'maximum storage in minimum space'. The result was a modular approach, where form is very much a feature of function. The design is based on graphic shapes with repeated dimensions, which makes it remarkably simple to furnish with Graphic.



#### **TALL CABINET**

The tall cabinet is available in two depths: one for more compact bathrooms, the other for more spacious areas.

The deeper model features smart storage compartments on the inside of the door. This means more storage – neater and tidier, too.

#### **VANITY UNITS**

The Graphic range contains vanity unit models for large and small bathrooms alike.
All units share a slightly shallower depth than most other vanity units.


You can use the full length of the drawers as all connections are made behind the unit. The "concealed compartment" provides extra surface space. The full-coverage washbasin in slim, white bathroom porcelain radiates freshness and elegance.





#### MIRROR CABINETS/ MIRRORS

The lighting rail above the mirror provides effective, yet soft and pleasant lighting when you use the mirror. Smart details such as the knick-knack magnet and magnifying mirror are included in the mirror cabinet.



#### WALL CABINET

The wall cabinet, too, is available in two depths so you can give free rein to your creativity. You can install these cabinets side by side, one above the other, or in an L-shape if you prefer.

Deep units for the bottom row, with slimmer models above.

There is no end to the combination options. No matter how you choose to install the cabinets, you can be sure of straight top and bottom lines, which is ideal for creating a harmonious impression. The practical lighting in the counter top ramps up the 'snug factor' in the bathroom.







## Graphic colours

The cabinet frames, doors and drawers are all the same colour in the Graphic range, too. However, Graphic washbasins are only available in glossy white porcelain.

Beige, this is a colour that has perhaps the least prepossessing name, but it is constantly being reborn in new trends; like now. Beige is durable in both time and space, and it interacts beautifully with other colours and materials

Grey is much more than just a mix of black and white, and perhaps the colour's finest quality is how its look changes depending on how light and shadow strike it. Graphic's grey is a warm shade.

*Green* is the colour of nature; and of harmony and calm. Comfortably softened so that it harmonises with pretty much everything else in your bathroom.

White works in all bathrooms and is easy to combine with other colours, materials and textures you want to highlight.

NO FINGERPRINTS Free from handles, the mirror is neater and easier to clean. Moreover, the frosted edging conceals fingerprints.



FREES UP SPACE
With a unit depth of just 160 mm,
it is simple to furnish, find storage
space and free up floor space –
even in small bathrooms.



BEHIND THE DOOR The insides of the doors to the deep tall cabinet (320 mm) are fitted with practical storage compartments for the things you use most often.





MAGICAL BEIGE
Daniel describes
beige as an
"absolutely magical"
colour to work with,
because the palette is
so wide and beautiful
and because it
creates harmony.





"Surrounding yourself with beige is like sitting on a sand dune or in a tub of French nougat ice cream and just ... being."

– Daniel Heckscher

You can find more of Daniel's tips on materials, shapes and – most importantly – colour at gustavsberg.com.





BEAUTIFUL IS SUSTAINABLE
"I always say that there's a
sustainability in beauty," says
Daniel You create a home with
materials and colours that are
genuinely beautiful, that are not
too on-trend, that are not
just a fleeting affair but are
more like a declaration of love.
If you do things this way, you
will also create something that
will last for this generation and
for the next."

GOES WITH EVERYTHING I think the best thing about beige as a colour is that it comes in so many shades. It's soft and it's beautiful and it's balanced, and virtually all colours complement beige."



SMART LIGHTING
The lighting under the top
panel does its job regardless
of whether the cabinet is open
or closed.



PUT THE BEST YOU HAVE
ON DISPLAY
It's a great idea to use the
storage cube for items you
want to keep easily accessible
- or simply to put on display.





SECRET COMPARTMENT
WITH MAGNET
You need space for even
the small bits and bobs.
The magnetic strip keeps
the metal items in place.
The drop down "concealed
compartment" provides
practical surface space, and
you can even add a concealed
electrical socket here.



MAGNIFYING MIRROR Any self-respecting bathroom cabinet needs a magnifying mirror. You can place this one wherever it will be most useful.





SMART STORAGE
Neat and tidy storage in
the drawers with their
useful dividers. Quiet
operation thanks to SoftClose functionality and
soundproofing mats. The
smart water trap fits in snugly
behind the cabinet, allowing
you to make use of the full
length of the drawer. The
lighting in the drawer ensures
an even better overview.





# ALL KINDS OF COMBINATIONS By combining modules, doors and – in particular – knobs and handles, you can create your very own look in the bathroom. Supplement with matching accessories and mixers for a consistent theme in your furnishing.





## **Graphic Base**

Everyone should have the chance to enjoy a neat, functional bathroom. That's why Graphic Base is available as a supplement to our highly regarded Graphic range of furniture – in a simpler design and at a lower price.

Graphic Base is only available in white and in a more limited range, but it still features many of the smart functions from the Graphic range.



PULL-OUT LAUNDRY BASKET FOR TALL CABINET Removable metal wire basket for easy transport to the laundry room. Supplied complete with installation fittings and pull-out rails. Suitable for left- or right-hand installation.

#### **Furniture**

A bathroom needs to be functional and practical for everyone in the family. It should also serve as a tranquil oasis to which you can retire to recuperate after a demanding day. Both form and function should invite you in for a sweet and simple sojourn in the bathroom.

Bathroom furniture from Gustavsberg features timeless Scandinavian design and maintains a superior level of quality. All materials have been tested to ensure they can withstand the humid environment of a bathroom in use. Our unique spare parts guarantee and complementary products ensure that you and our products can live a long life together. The only question is:

#### ARE YOU TEAM ARTIC OR TEAM GRAPHIC?

Artic is a range of furniture for the more spacious bathroom, making it easy to furnish the room with elevated design and a superior sense of quality. The units are "pure Scandinavian" in their design idiom, with the emphasis on straight lines and right angles. Artic is available in white, peach, black ash veneer and ash grey. The counter top washbasins are available in glossy white, matt white or matt black glaze.

Graphic, too, radiates Scandinavian quality and feeling for form, but the focus here is on maximum storage in minimum space. The furniture units are neat and compact, based on modules that it is simple to combine. Graphic is available in white, grey, green and beige. The counter top washbasins in the Graphic series is always in glossy white.

#### THINGS TO THINK ABOUT

Gustavsberg furniture units are built to withstand the ravages of time, but don't forget that both your own life and your bathroom-related needs may change over the years. You will never regret investing in quality and smart storage solutions.



#### SOFT CLOSE FURNITURE

I the acoustics in a bathroom can result in loud, sudden noises being particularly irritating. With soft-close functionality, cabinet doors and drawers close gently and quietly.



#### **MOISTURE RESISTANT**

The wood used in gustavsberg bathroom furniture has been developed and tested for high durability in hot, humid bathroom environments. Smart design – e.g. The way our washbasins extend beyond the edge of our washbasins – protects the furniture from splashes and eliminates unnecessary moisture traps.





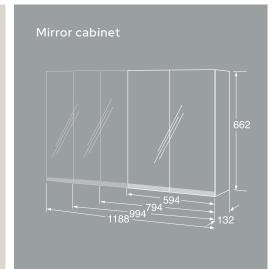


# Artic bathroom furniture

Artic's timeless design makes all bathrooms more beautiful. Although Artic is a cultured range, the cabinets can easily 'swallow' everything you need to keep in a bathroom.

The units are based on standard dimensions and feature generous storage areas and surface space, as well as a host of smart details.

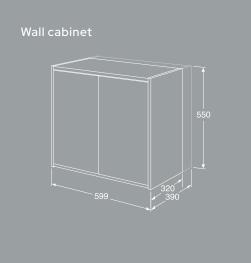
Cabinet doors and frames of the same colour create a harmonious bathroom.


















#### **HANDLES AND KNOBS**

All handles and knobs fit all our bathroom furniture units.
Several of the knobs can also be mounted on walls as towel hooks.
To see the complete range, turn to page 56.



# Artic bathroom cabinet with sink

- Installation system that makes it quick and easy to fit and adjust the units
- · Soft-close draws for soft and silent closing.
- Drawers with full-length pull-out provide a complete overview of all bits and bobs
- Available in different colours, with washbasins in glossy white, matt white or matt black
- Same material and colour on the cabinet frame, doors and drawers
- With space to run pipes behind the drawers
- Full-cover porcelain sink in slim design with generous surfaces
- Made of bathroom-class material for humid environments
- Simple, easy-to-clean water trap with pop-up function included
- ${\boldsymbol{\cdot}}$  Electrical socket and drawer lighting available as extras
- · A variety of handles in different styles are available as extra
- Also available with handle-free push open function

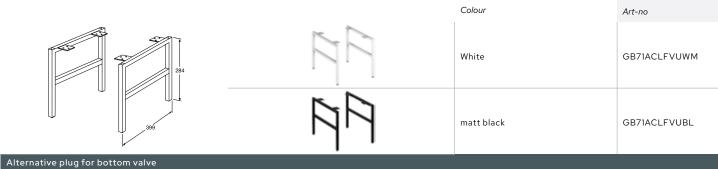
	drawers	Also available with handle-free push open function	
		Colour	Art-no
Width 600 mm with sink in glossy white or matt v	vhite		
600		White – glossy white sink	GB71ACVU60TM01
		White - matt white sink	GB71ACVU60TMSW
		Black ash wood – glossy white sink	GB71ACVU60TK01
		Black ash wood – matt white sink	GB71ACVU60TKSW
550		Ash grey – glossy white sink	GB71ACVU60TL01
		Ash grey – matt white sink	GB71ACVU60TLSW
		Peach – glossy white sink	GB71ACVU60T001
580 465		Peach – matt white sink	GB71ACVU60T0SW
Width 600 mm with matt black sink			
600 ——		White	GB71ACVU60TM38
16		Black ash wood	GB71ACVU60TK38
		Ash grey	GB71ACVU60TL38
550		Peach	GB71ACVU60T038
580 465			
		Drawer insert, 600 mm; fits the bottom drawer only	GB7199DRBL60
		Push-open function for 600 mm drawer; order 1 per drawer	GB7199PU60
Width 800 mm with sink in glossy white or matt v	vhite		
		White – glossy white sink	GB71ACVU80TM01
800		White - matt white sink	GB71ACVU80TMSW
		Black ash wood – glossy white sink	GB71ACVU80TK01
		Black ash wood – matt white sink	GB71ACVU80TKSW
550		Ash grey – glossy white sink	GB71ACVU80TL01
		Ash grey – matt white sink	GB71ACVU80TLSW
		Peach – glossy white sink	GB71ACVU80T001
780 465		Peach – matt white sink	GB71ACVU80T0SW
Width 800 mm with matt black sink			
800		White	GB71ACVU80TM38
		Black ash wood	GB71ACVU80TK38
		Ash grey	GB71ACVU80TL38
550		Peach	GB71ACVU80T038

	Colour	Art-no
	Drawer insert, 800 mm; fits the bottom drawer only.	GB7199DRBL80
	Push-open function for 800 mm drawer; order 1 per drawer	GB7199PU80
Width 1000 mm with sink in glossy white or matt white		
	White – glossy white sink	GB71ACVU10TM011
1000	White – matt white sink	GB71ACVU10TMSW1
	Black ash wood – glossy white sink	GB71ACVU10TK011
116	Black ash wood – matt white sink	GB71ACVU10TKSW1
550	Ash grey – glossy white sink	GB71ACVU10TL011
	Ash grey – matt white sink	GB71ACVU10TLSW1
	Peach – glossy white sink	GB71ACVU10T0011
980 465	Peach – matt white sink	GB71ACVU10T0SW1
Width 1000 mm with matt black sink		
1000	White	GB71ACVU10TM381
16	Black ash wood	GB71ACVU10TK381
	Ash grey	GB71ACVU10TL381
550	Peach	GB71ACVU10T0381
980 465		
	Drawer insert, 1000 mm; fits the bottom drawer only	GB7199DRBL10
	Push-open function for 1000 mm drawer; order 1 per drawer	GB7199PU10
Width 1000 mm with sink in glossy white or matt white, two mixer holes		
	White – glossy white sink	GB71ACVU10TM012
1000	White - matt white sink	GB71ACVU10TMSW2
16	Black ash wood – glossy white sink	GB71ACVU10TK012
	Black ash wood – matt white sink	GB71ACVU10TKSW2
550	Ash grey – glossy white sink	GB71ACVU10TL012
	Ash grey – matt white sink	GB71ACVU10TLSW2
		0.0744.01///
980 465	Peach – glossy white sink  Peach – matt white sink	GB71ACVU10T0012  GB71ACVU10T0SW2

		Colour	Art-no
Width 1000 mm with matt black sink two mixer ho	oles		
1000		White	GB71ACVU10TM382
		Black ash wood	GB71ACVU10TK382
		Ash grey	GB71ACVU10TL382
		Peach	GB71ACVU10T0382
		Drawer insert, 1000 mm; fits the bottom drawer only	GB7199DRBL10
		Push-open function for 1000 mm drawer; order 1 per drawer	GB7199PU10
Width 1200 mm with sink in glossy white or matt	vhite, two mixer holes		·
		White – glossy white sink	GB71ACVU12TM01
1200		White – matt white sink	GB71ACVU12TMSW
1180 465		Black ash wood – glossy white sink	GB71ACVU12TK01
		Black ash wood – matt white sink	GB71ACVU12TKSW
		Ash grey – glossy white sink	GB71ACVU12TL01
		Ash grey – matt white sink	GB71ACVU12TLSW
		Peach – glossy white sink	GB71ACVU12T001
		Peach – matt white sink	GB71ACVU12T0SW
Width 1200 mm with matt black sink two mixer ho	les		
1200		White	GB71ACVU12TM38
		Black ash wood	GB71ACVU12TK38
		Ash grey	GB71ACVU12TL38
		Peach	GB71ACVU12T038
		Drawer insert, 1200 mm; fits the bottom drawer only	GB7199DRBL12
		Push-open function for 1200 mm drawer; order 1 per drawer	GB7199PU12

# Leg frame with adjustable feet

- Provides a more "furnished" feel in the bathroom, available in white or black
- Leg frame for bathroom cabinet (the cabinet must always be fixed to the wall)





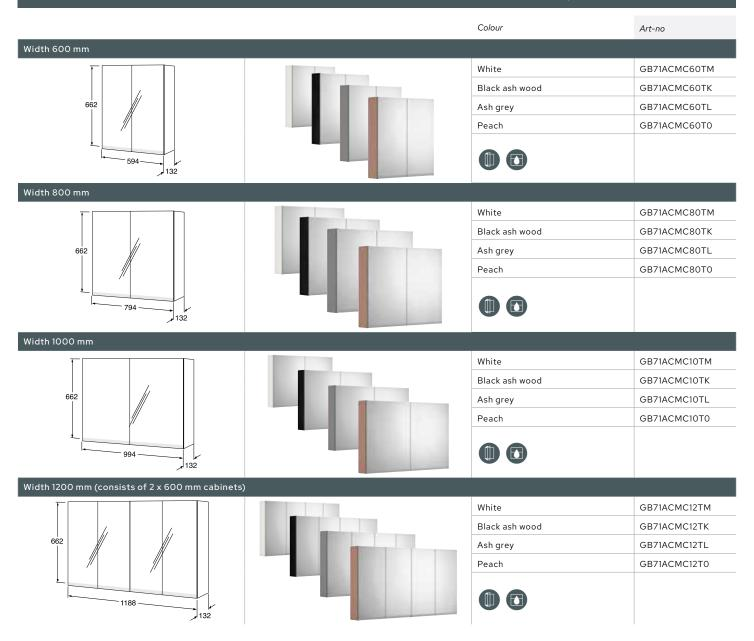
matte black plug for bottom valve (for replacing the chromed version supplied)

GB7199ACPOPBL

#### Artic mirror cabinet

- Double-sided soft-closing mirror doors
- Integrated electrical socket inside the cabinet
- Frosted edges at the bottom of the mirror prevent smudges
- Knick-knack magnet and magnifying mirror included, for positioning as required
- $\bullet\,$  LED lighting under the cabinet
- · Converter included

- 2 x movable glass shelves
- For installation in area 2 in the bathroo
- Encapsulation class IP44
- Intended for fixed installation on walls
- The electrical installation must be performed by an authorised electrician
- Installation system, quick and easy to fit on the wall
- Bathroom-class particle board for humid environments



## Artic wall cabinet

- Soft-close doors
- Two movable glass shelves
- Can be fitted as a top cabinet or on a leg frame to create

   A variety of handles in different styles are available as extras

   Made of hathroom-class material for humid environments

- Installation system for quick and easy fitting on the wall
- Made of bathroom-class material for humid environments

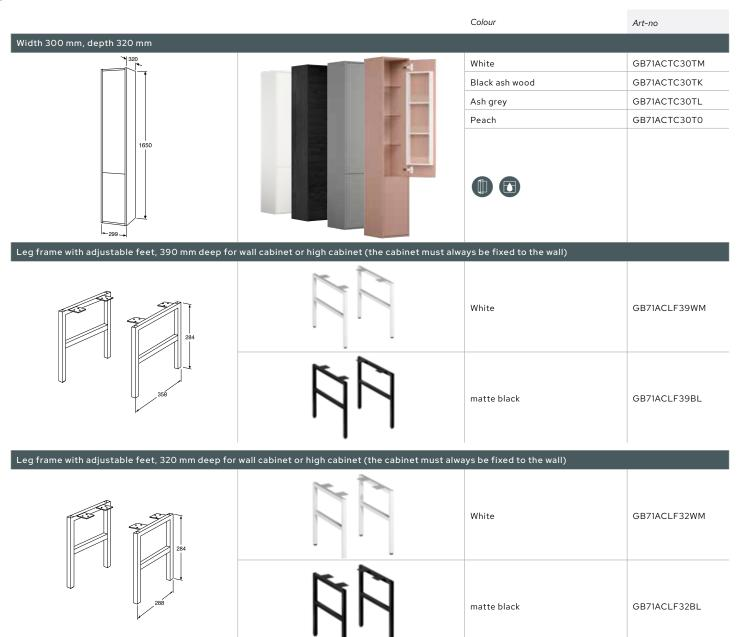
		Colour	Art-no
Width 600 mm, depth 390 mm			
		White	GB71ACSC6039TM
		Black ash wood	GB71ACSC6039TK
550		Ash grey	GB71ACSC6039TL
		Peach	GB71ACSC6039T0
599 390			
Width 600 mm, depth 320 mm			
		White	GB71ACSC6032TM
		Black ash wood	GB71ACSC6032TK
550		Ash grey	GB71ACSC6032TL
		Peach	GB71ACSC6032T0
599. 320			

## Artic high cabinet

- Can be fitted as a top cabinet or on a leg frame to create a more furnished look in the bathroom

- $\bullet \ \, \text{One fixed wooden shelf and four movable glass shelves} \ \, \bullet \ \, \text{A variety of handles in different styles are available as}$

		Colour	Art-no
/idth 400 mm, depth 390 mm			
1390		White	GB71ACTC40TM
		Black ash wood	GB71ACTC40TK
		Ash grey	GB71ACTC40TL
		Peach	GB71ACTC40T0
1650			
		Laundry basket Pull-out laundry basket for the lower section of the high cabinet	GB71GBLB30

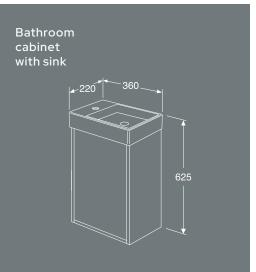


## Artic Small bathroom cabinets

Artic Small is a furniture series in a slim design for the small, cramped or asymmetrical toilet space. The concept is "mini" - but with the same high level of quality, design and ambition as products in our regular Articserie.

Artic Small makes the small bath-room more beautiful and comfortable.



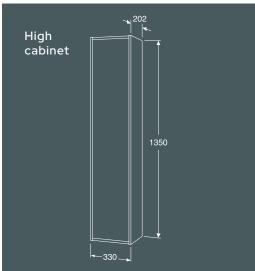












#### **HANDLES AND KNOBS**

All handles and knobs fit all our bathroom furniture units.
Several of the knobs can also be mounted on walls as towel hooks.
To see the complete range, turn to page 56.



## **Artic Small** washbasin cabinet with sink

- Door with Soft Close for soft closing
- Reversible door for right- or left-hand hanging

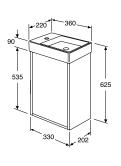
- Available in several different colors with wash basins in glossy white, matt white or matt black
- Washbasin in hygienic, durable and densely sintered
- Also available with handleless opening, push-open

		Colour	Art-no
Bathroom cabinet with sink in glossy white or mat	t white, basin on the right		
		White – glossy white sink	GB71ACVC34TM01R
Ja-220 360		White – matt white sink	GB71ACVC34TMSWR
90		Black ash wood – glossy white sink	GB71ACVC34TK01R
		Black ash wood – matt white sink	GB71ACVC34TKSWR
535 625		Ash grey – glossy white sink	GB71ACVC34TL01R
		Ash grey – matt white sink	GB71ACVC34TLSWR
		Peach – glossy white sink	GB71ACVC34T001R
330		Peach – matt white sink	GB71ACVC34T0SWR
4			





#### Bathroom cabinet with matt black sink, basin on the right



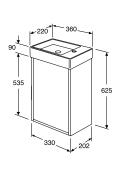


White	GB71ACVC34TM38R
Black ash wood	GB71ACVC34TK38R
Ash grey	GB71ACVC34TL38R
Peach	GB71ACVC34T038R





#### Bathroom cabinet with sink in glossy white or matt white, basin on the left



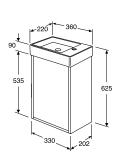


White – glossy white sink	GB71ACVC34TM01L
White – matt white sink	GB71ACVC34TMSWL
Black ash wood – glossy white sink	GB71ACVC34TK01L
Black ash wood – matt white sink	GB71ACVC34TKSWL
Ash grey – glossy white sink	GB71ACVC34TL01L
Ash grey – matt white sink	GB71ACVC34TLSWL
Peach – glossy white sink	GB71ACVC34T001L
Peach – matt white sink	GB71ACVC34T0SWL





#### Bathroom cabinet with matt black sink, basin on the left





White	GB71ACVC34TM38L
Black ash wood	GB71ACVC34TK38L
Ash grey	GB71ACVC34TL38L
Peach	GB71ACVC34T038L





Artic Small high cabinet with mirror door

- Space-saving design and functional storage solutions for the small guest bathroom
- · The cabinet is delivered assembled
- Door with Soft Close for soft closing
- Reversible door for right- or left-hand hanging
- · One fixed and two movable shelves
- Mirror on the door provides extra functionality without

taking up more space

- Made in bathroom grade material for humid environments
- Washbasin in hygienic, durable, and densely sintered sanitary porcelain
- A variety of handles in different styles as options. Choose one to be mounted on the back of the door as drilling in the mirror is not an option.
- Also available with handle less opening, push-open





Colour	Art-no
White	GB71ACTC34TM
Black ash wood	GB71ACTC34TK
Ash grey	GB71ACTC34TL
Peach	GB71ACTC34T0

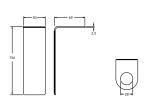
## Water trap with bottom valve

- Pop up valve in chrome
- · Fits drain connection to wall or floor

	Colour	Art-no
	Water trap kit for Artic Small including pop-up valve in chrome	GB7199WTACS
	Matte black plug for bottom valve (for replacing the chromed version supplied)	GB41636575 53

## Soap dispenser holder for mounting on wall

- $\bullet \ \ \mbox{Wall holder for soap pump in stripped-down design}$
- $\bullet\,$  Fastens with strong double-sided tape





Colour	Art-no
Chrome	GB7199SDCR
Black	GB7199SDBL

#### **Backlit mirror**

- Back lighted mirror for a pleasant mood light
- IP44-class
- Light source: LED
- Power: 14 W
- Colour temperature: 4000 K
- Lumen: 1392 lr

- Dimmable: No
- · Lightsource included
- Voltage: 220-240 V
- Protection class: 2
- Converter included
- The electrical installation must be performed by an authorized electrician.



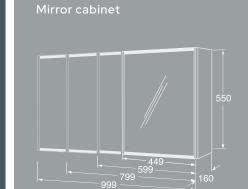
Art-no

Mirror w lighting 35cm

GB7199ML35

# Graphic bathroom furniture

Graphic features slightly daintier dimensions than most other bathroom furniture units. The design is based on the repetition of graphic shapes and dimensions; for example, three wall cabinets on top of each other are exactly the same height as a high cabinet, making it easy to furnish with Graphic. Moreover, wall cabinets and high cabinets are available in two depths to suit both large and small bathrooms. Cabinet doors and frames of the same colour create a harmonious bathroom.

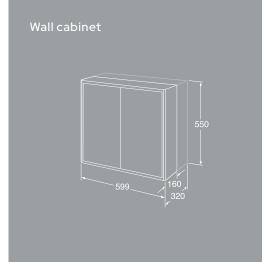


Mirrors and lighting for mirrors and mirror cabinets turns up on page 52.





320 High



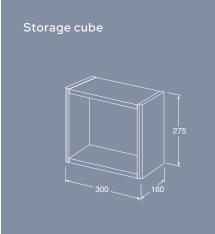






#### **HANDLES AND KNOBS**

All handles and knobs fit all our bathroom furniture units.
Several of the knobs can also be mounted on walls as towel hooks.
To see the complete range, turn to page 56.



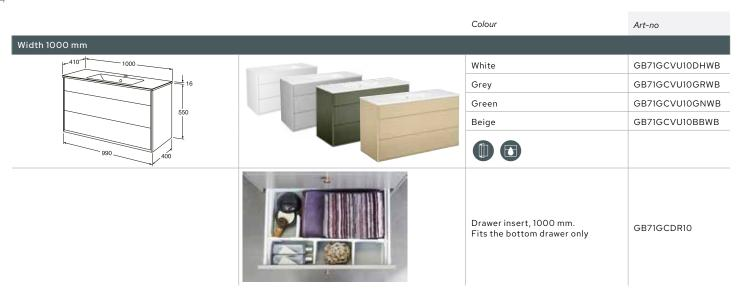
## Graphic bathroom cabinet with sink

- bathrooms.
- 'Secret compartment' for storing small items, and space for fitting an electrical socket.
- The fold-out 'secret compartment' provides extra surface Full-coverage porcelain washbasin
- Soft-close draws for soft and silent closing.
- Drawers with full-length pull-out for a complete overview A variety of handles in different styles are available as of all your bits and bobs

- Material: Bathroom-class MDF adapted to humid environments
- space when necessary and contains a knick-knack magnet.

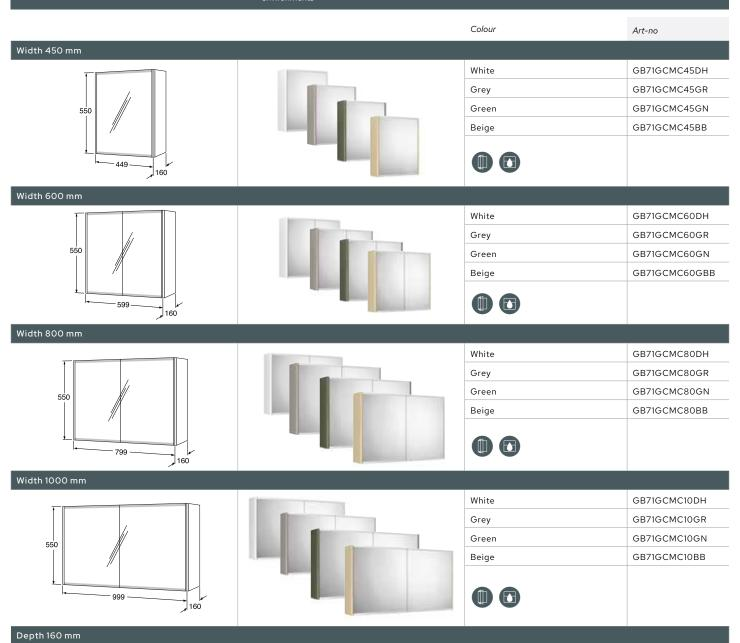
  Installation system that is quick and easy to fit on the wall and then adjust to the right position.

	Colour	Art-no
Width 450 mm		
450	White	GB71GCVU45DHWB
16	Grey	GB71GCVU45GRWB
	Green	GB71GCVU45GNWB
550	Beige	GB71GCVU45BBWB
440 400		
	Drawer insert, 450 mm. Fits the bottom drawer only	GB71GCDR45
Width 600 mm	, with	CD71C CV/UCODUMD
16	White	GB71GCVU60DHWB GB71GCVU60GRWB
	Grey	GB71GCVU60GNWB
550	Beige	GB71GCVU60BBWB
	Beige	GB/IGCVOOOBBWB
590 400		
	Drawer insert, 600 mm. Fits the bottom drawer only	GB71GCDR60
Width 800 mm		
410-	White	GB71GCVU80DHWB
800	Grey	GB71GCVU80GRWB
0 16	Green	GB71GCVU80GNWB
550	Beige	GB71GCVU80BBWB
790 400		
	Drawer insert, 800 mm. Fits the bottom drawer only	GB71GCDR80



## Graphic mirror cabinet

- Double-sided, soft-close mirror doors
- Two movable glass shelves
- Space to install an electrical socket
- $\bullet\,$  Frosted bottom edge to prevent fingerprints on the mirror
- Material: Bathroom-class MDF adapted to humid environments
- Installation system that is quick and easy to fit on the wall and then adjust to the right position.
- Bathroom light and electrical socket as extras
- Magnifying mirror included, for positioning as required
- Knick-knack magnet included, for positioning as required



## Graphic wall cabinet

- Available in two depths for flexible storage, even in limited space
- Soft-close doors
- Two movable glass shelves
- Can be combined with multiple Graphic wall and high cabinets to create different storage modules
- · Same material and colour on the cabinet frame and doors
- Material: Bathroom-class MDF adapted to humid environments
- Installation system that is quick and easy to fit on the wall and then adjust to the appropriate position.
- Finish off with a top panel with integrated lighting
- A variety of handles in different styles are available as extras





Colour	Art-no
White	GB71GCSC6016DH
Grey	GB71GCSC6016GR
Green	GB71GCSC6016GN
Beige	GB71GCSC6016BB

#### Depth 320 mm





Beige GB71GCSC60	)32BB
D : 0.0710.00000	
Green GB71GCSC60	32GN
Grey GB71GCSC60	32GR
White GB71GCSC60	32DH

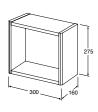
## Graphic storage cube

- Can be combined with Graphic wall cabinets to create storage modules
- · Material: Bathroom-class MDF adapted to humid

#### environments

Colour

 Installation system that is quick and easy to fit on the wall and then adjust to the appropriate position.





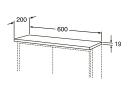
Colour	Art-no
White	GB71GCOS30DH
Grey	GB71GCOS30GR
Green	GB71GCOS30GN
Beige	GB71GCOS30BB

## Graphic top panel for wall cabinet

- Expands surface space and elevates the appearance of your Graphic wall cabinet.
- Two different lengths for fitting on one or two adjacent wall cabinets
- Converter included
- Not dimabl

- Integrated LED-lighting illuminates the interior of the cabinet when the doors are open and adds decorative lighting when they are closed.
- Material: Bathroom-class MDF and particle board adapted to humid environments

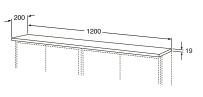
## For wall cabinet, depth 160 mm





White, 3000 K, 120Im	GB71GCTP6016DH
Grey, 3000 K, 120lm	GB71GCTP6016GR
Green, 3000 K, 120lm	GB71GCTP6016GN
Beige, 3000 K, 120lm	GB71GCTP6016BB
•	

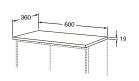
Intended for two 600 mm cabinets fitted next to each other.





White, 3000 K, 260Im	GB71GCTP1216DH
Grey, 3000 K, 260Im	GB71GCTP1216GR
Green, 3000 K, 260lm	GB71GCTP1216GN
Beige, 3000 K, 260Im	GB71GCT1216BB

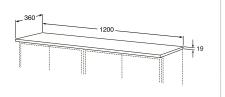






White, 3000 K, 120lm	GB71GCTP6032DH
Grey, 3000 K, 120lm	GB71GCTP6032GR
Green, 3000 K, 120Im	GB71GCTP6032GN
Beige, 3000 K, 120lm	GB71GCTP6032BB
•	

Intended for two 600 mm cabinets fitted next to each other.





White, 3000 K, 260Im	GB71GCTP1232DH
Grey, 3000 K, 260lm	GB71GCTP1232GR
Green, 3000 K, 260lm	GB71GCTP1232GN
Beige, 3000 K, 260Im	GB71GCTP1232BB

## Graphic high cabinet

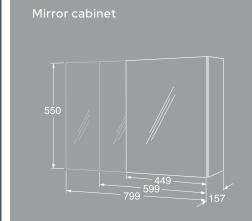
- Available in two depths for flexible storage, even in limited space
   Can be combined with other Graphic wall- and high cabinets to create storage modules
- With a narrower depth (160 mm) to allow installation in even small bathrooms
- The deeper model (320 mm) features smart storage in the upper door
- Reversible doors for right- or left-hand installation
- One fixed wooden shelf and four movable glass shelves
- One high cabinet is the same height as three Graphic wall
- Material: Bathroom-class MDF adapted to humid
- Installation system that is quick and easy to fit on the wall and then adjust to the right position.
- A variety of handles in different styles are available as extras

	Colour	Art-no
Depth 160 mm		
160	White	GB71GCTC16DH
	Grey	GB71GCTC16GR
	Green	GB71GCTC16GN
	Beige	GB71GCTC16BB
1650		
Depth 320 mm		
320	White	GB71GCTC32DH
	Grey	GB71GCTC32GR
	Green	GB71GCTC32GN
	Beige	GB71GCTC32BB
1650		

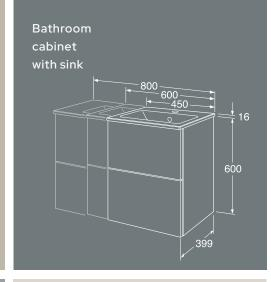
## Graphic Base bathroom furniture

Our popular Graphic range with Graphic Base: a simpler design and a lower price – so that even more people can enjoy the benefits a fully functional bathroom.

While there are still all kinds of smart Graphic solutions to choose from, Graphic Base is only available in white, and only with a smooth door finish. This, in turn, simplifies the choice of mixers and other accessories. We want it to be simple and straightforward for everyone to put together a neat and functional bathroom.

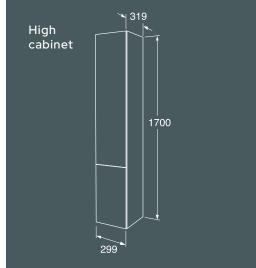


Mirrors and lighting for mirrors and mirror cabinets turns up on page 52.











#### **HANDLES AND KNOBS**

All handles and knobs fit all our bathroom furniture units.
Several of the knobs can also be mounted on walls as towel hooks.
To see the complete range, turn to page 56.

## **Graphic Base** bathroom cabinet with sink

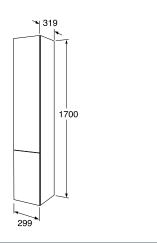
- Drawers with 3/4-length pull-out
- Same material and colour on the cabinet frame, doors and drawers
- Space to fit an electrical socket in the drawer (optional extra)
   Material: moisture-resistant fibreboard rated for bathrooms

		A variety of handles in differe	nt styles are available as extras
Width 450 mm		Colour	Art-no
410 450 116 600		White	GB71GBVU45AGWB
Width 600 mm		White	GB71GBVU60AGWB
Width 800 mm		White	GB71GBVU80AGWB
Width 600 mm		White	GB71GBVC60AGWB
Graphic Base mirror cabinet	<ul> <li>Double-sided, soft-close mirror doors</li> <li>Two movable glass shelves</li> <li>Space to install an electrical socket</li> </ul>		fibreboard rated for bathrooms uick and easy to fit on the wall et as optional extras
Width 450 mm		Colour	Art-no

	Colour	Art-no
Width 450 mm		
	White	GB71GBMC45AG00
550 449 157		
Width 600 mm		
	White	GB71GBMC60AG00
550		
Width 800 mm		
	White	GB71GBMC80AG00
799		

## Grapic Base high cabinet

- Soft-close doors
- Reversible doors for right- or left-hand installation
- Four movable glass shelves
- Material: moisture-resistant fibreboard rated for bathrooms
- Easy-to-fit installation system
- Pull-out laundry basket as an optional extra
- Same material and colour on the cabinet frame, doors and drawers
- A variety of handles in different styles are available as







## Pull-out laundry basket for high cabinet

- Pull-out laundry basket for the lower section of the high cabinet
- $\bullet\,$  Removable metal wire basket for easy transport to the laundry room.
- Supplied complete with installation fittings and pull-out rails.
- Suitable for left- and right-hand installation



Colour	Art-no	
Grey	GB71GBLB30	

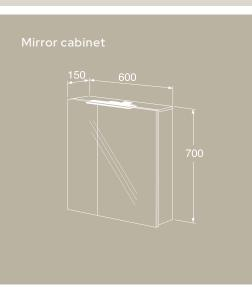
## Nordic<sup>3</sup> bathroom furniture

The bathroom furniture in the Nordic<sup>3</sup> series is available in two colors where the cabinet frame and door have the same attractive surface. With softclose dampers in the hinges, the doors always close softly and silently. The cabinets are delivered fully assembled and in dimensions adapted to the Scandinavian bathroom.











## Nordic<sup>3</sup> bathroom cabinet with sink

- · Cabinet frame and doors in the same materia
- The cabinets are supplied assembled
- · Doors with Soft Close functionality
- Opening in the bottom of the cabinet for a floor drain connection
- Sink made of hygienic, durable and tightly vitrified sanitary porcelain
- · Aluminium handles supplied
- The doors are pre-drilled for the handles supplied with the sink
- Supplement the bathroom cabinet with a water trap.

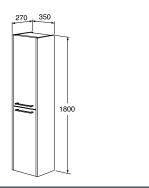




Colour	Art-no
Glossy white	GB71B032E4WB
Light wood	GB71B032E9WB

## Nordic³ high cabinet

- · Cabinet frame and doors in the same materia
- The cabinets are supplied assembled
- · Doors with Soft Close functionality
- Aluminium handles supplied
- With two movable glass shelves and one fixed shelf
- Reversible for left or right-hinged doors.



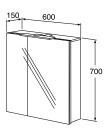


Colour	Art-no
Glossy white	GB71B03300E4
Light wood	GB71B03300E9

## Nordic<sup>3</sup> mirror cabinet

- Asymmetrical Soft Closing mirror doors
- With two movable glass shelves
- With LED lighting
- Converter include
- Colour temperature 4000 k

- Intended for fixed installation on walls
- The electrical installation must be performed by an authorised electrician
- Encapsulation class IP44
- · All installation components supplied
- For installation in area 2 in the bathroom



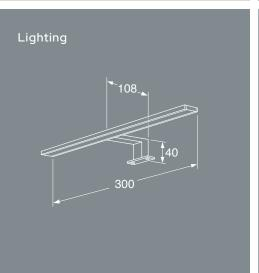


Colour	Art-no
Glossy white	GB71A47900E4
Light wood	GB71A03300E9

## Mirrors and lighting

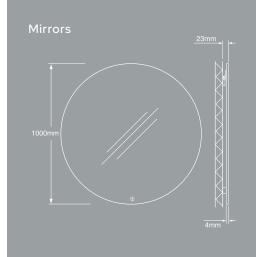
Don't forget about the lighting when planning your bathroom. Weak light – or excessively bright light – will make the bathroom environment dull and sad. A good rule of thumb is to have at least one light for 'general lighting' and one directed light for 'face work'.


Make sure to include mirrors in your calculations as well. It is quite usual to install a mirror above the washbasin, but if you have room, use mirrors as furnishing details – above a wall cabinet, for instance. Mirrors reflect light and increase the feeling of space in the room.


















## Mirror with lighting and black shelf

Ø 800 mm

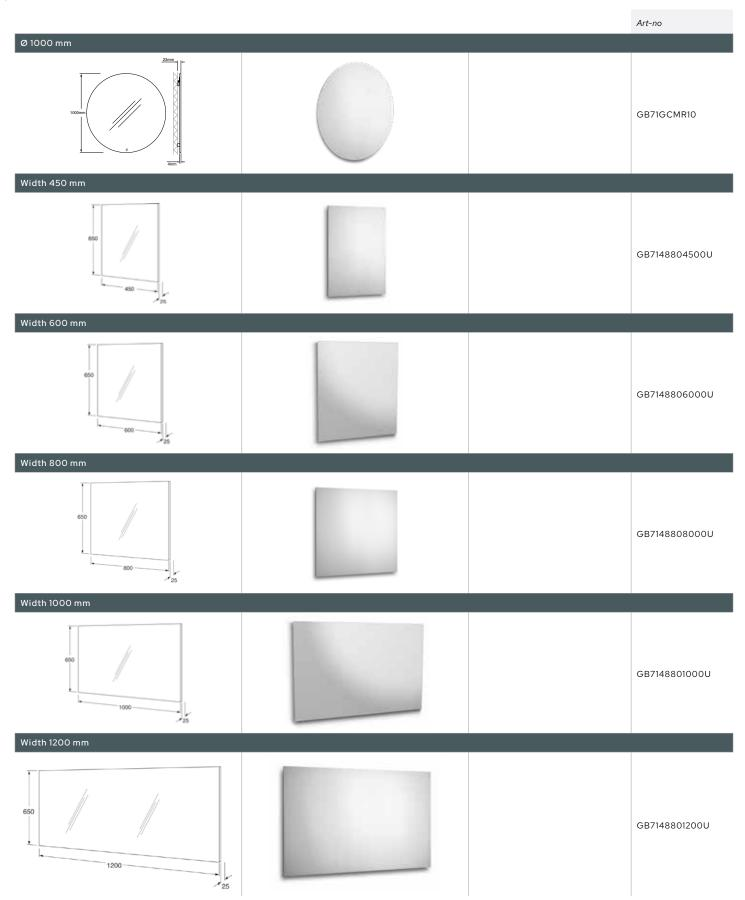
- All installation components supplied
- Light temperature 4000K
- IP44 classified
- Converter included
- Not dimmable

- Voltage: 220-240V
- The electrical installation must be performed by an authorised electrician

GB71GCMR80

The bottom shelf can be removed

Art-no Width 600 mm 10W, 640Im GB7199ML60BL Width 800 mm 11W, 850lm GB7199ML80BL Width 1000 mm 13W, 1140Im GB7199ML10BL Width 1200 mm 15W, 1470lm GB7199ML12BL • All installation components supplied Mirrors  ${\boldsymbol{\cdot}}$  Simple installation with adjustable fitting Art-no Ø 600 mm GB71GCMR60



## Lighting for mirror cabinets and mirrors

- All installation components supplied
- LED lighting
- Encapsulation class IP44
- Voltage: 220-240V

- Not dimmable
- The electrical installation must be performed by an authorised electrician

	Colour	Art-no
Length 300 mm		
*108 <sub>*1</sub>	Chrome, 3000 K, 400lm	GB71GCCL30
	Chrome, 4000 K, 400lm	GB71GCCL30CR4
300	Black, 3000 K, 400lm	GB71GCCL30BL
Length 500 mm		
108.	Chrome, 3000 K, 640lm	GB71GCCL50
	Chrome, 4000 K, 640lm	GB71GCCL50CR4
	Black, 3000 K, 640lm	GB71GCCL50BL
Width 45 mm		
61	Chrome/frosted glass, 3000 K, 260lm	GB7148804601 (1 st)

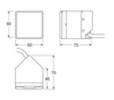
Lighting for washstand drawer or for effect lighting below bathroom cabinets

- Fits drawers in Graphic and Artic washstands
- A sensor activates the lighting when the drawer is opened Light temperature 3000K
- $\cdot$  When fitted as effect lighting below bathroom cabinets,  $\cdot$  IP20 classified, for mounting outside of area 2 in the the lighting is connected to a wall switch
- Power supply, 12V DC

		Art-no
e v	Orawer lighting set with converter	GB7199DLLRD
The second secon	Orawer lighting set vithout converter	GB7199DLLR

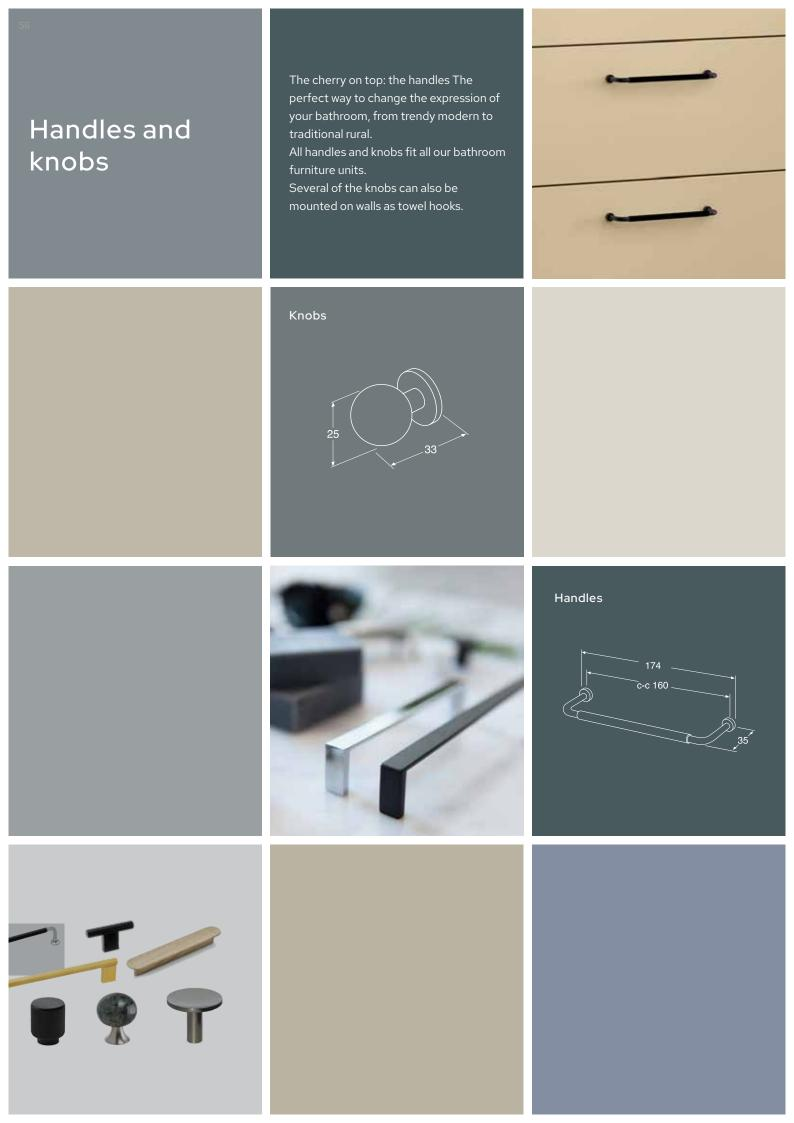
## Electrical socket

- A space-saving electrical socket for positioning in the cabinet of your choice. For charging electric toothbrushes, or for using a hair dryer or electric razor
   Encapsulation class IP44
   The electrical installation must be performed by an authorised electrician
- All installation components supplied





Colour Art-no White GB711800220



## Handles and knobs


• Several of the knobs can also be mounted on walls as towel hooks.

	I	Colour	Dimensions	Art-no
	Handles H2	Black/chrome	C-C between screws 96 mm	GB7199H2CW096
<u></u>			C-C between screws 128 mm	GB7199H2CW128
	Handles H4	Chrome	C-C between screws 128 mm	GB7199H4CR128
			C-C between screws 160 mm	GB7199H4CR160
			C-C between screws 224 mm	GB7199H4CR224
	Handles H4	Black	C-C between screws 128 mm	GB7199H4BL128
			C-C between screws 160 mm	GB7199H4BL160
			C-C between screws 224 mm	GB7199H4BL224
	Handles H5	White	C-C between screws 32 mm	GB7199H5WH032
			C-C between screws 128 mm	GB7199H5WH128
المسار المار	Handles H8	Chrome/black leather	C-C between screws 160 mm	GB7199H8CB160
		Black/black leather	C-C between screws 160 mm	GB7199H8BB160
	Handles H9	Black ash wood	C-C between screws 128 mm	GB7199H9BL128
		Black ash wood	C-C between screws 256 mm	GB7199H9BL256
		Natural oak	C-C between screws 128 mm	GB7199H9OK128
		Natural oak	C-C between screws 256 mm	GB7199H9OK256
	Handles H10	Black	C-C between screws 160 mm	GB7199H10BL160
		Black	C-C between screws 256 mm	GB7199H10BL256
-		Brass	C-C between screws 160 mm	GB7199H10BR160
N .		Brass	C-C between screws 256 mm	GB7199H10BR256

		Colour	Dimensions	Art-no
	Knob K3 for furniture units	Black leather/chrome	Length 65 mm	GB7199K3BCR00
		Brown leather/brass	Length 65 mm	GB7199K3BBR00
	Knob K1 for furniture units or walls	Porcelain/brass	ø 30 mm	GB7199K1PB000
	Knob K2 for furniture units or walls	Chrome	ø 25 mm	GB7199K2CR000
	Knob K5 for furniture units or walls	Brass	ø 24 mm	GB7199K5BR000
	Knob K6 for furniture units or walls	Black	ø 27 mm	GB7199K6BL000
		White	ø 27 mm	GB7199K6WH000
	Knob K7 for furniture units or walls	Chrome	ø 25 mm	GB7199K7CR000
· ·	Knob K8 for furniture units or walls	White marble/ brushed chrome	ø 28 mm	GB7199K8WM000
		Green marble/brushed chrome	ø 28 mm	GB7199K8GM000
	Knob K9 for furniture units or walls	Brass	ø 16 mm	GB7199K9BR000
		Black	ø 16 mm	GB7199K9BL000
	Knob K10 for furniture units or walls	Black	Width 60 mm	GB7199K10BL00
		Brushed brass	Width 60 mm	GB7199K10BR00
	Knob K11 for furniture units or walls	Black	ø 28 mm	GB7199K11BL00
777		Chrome	ø 28 mm	GB7199K11CR00
		Brushed brass	ø 28 mm	GB7199K11BR00
Push open function for washstand drawers Artic	An option if you prefer no	ot to fit handles to the washstand	d drawers	
	Push open set for 60 cm	washstand		GB7199PU60
	Push open set for 80 cm washstand			GB7199PU80
	Push open set for 100 cm washstand			
	Push open set for 100 cm	washstand		GB7199PU10
	Push open set for 100 cm Push open set for 120 cm			GB7199PU10 GB7199PU12
Push open for doors in Artic, Artic Small och Grap	Push open set for 120 cm			

## Artic Pro furniture for laundry areas

With Artic Pro – Gustavsberg's new range of products intended for the laundry area – you can make your laundry room or the laundry section of your bathroom as stylish as the rest of the bathroom.





#### HANDLES AND KNOBS

All handles and knobs fit all our bathroom furniture units.
Several of the knobs can also be mounted on walls as towel hooks.
To see the complete range, turn to page 56.

The wall cabinet – in white – is slightly taller than most other similar cabinets in order to facilitate storage.

Worktop sections in white or Matte black are available to order in bespoke sizes to fit your laundry room precisely.



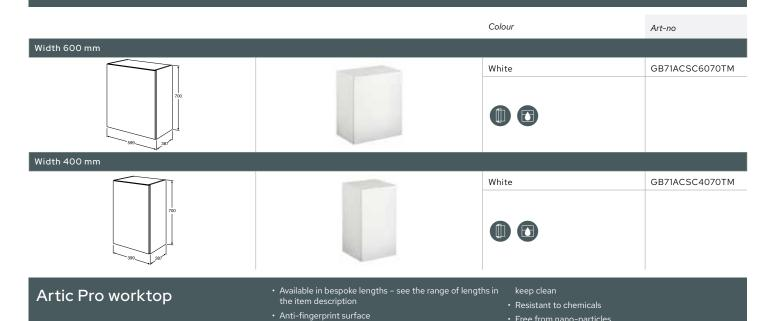


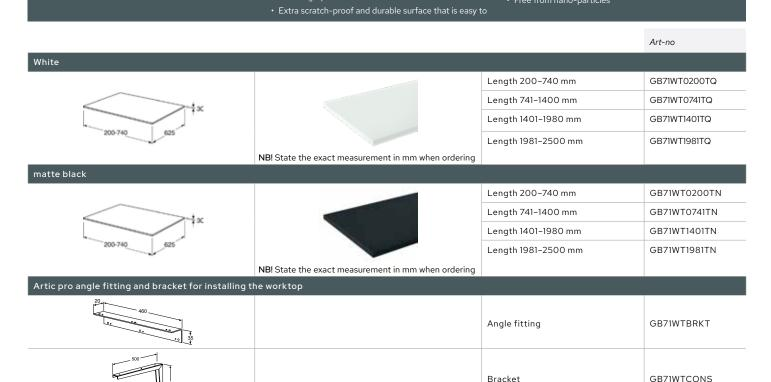
A white side section with adjustable feet effectively conceals the washing machine or laundry basket from the side.



#### Artic Pro wall cabinet


- Soft-close door
- Two movable wood shelves
- Ideal for use as a top cabinet in a laundry room
- Installation system for quick and easy fitting on the wall
- A variety of handles in different styles are available as extras
- Made of bathroom-class material for humid environments





## Artic Pro covering side

- Matches the depth of the worktop
- Conceals the washing machine or laundry basket
- The adjustable foot lifts the side section a little way off the floor to eliminate the risk of moisture damage



## Plan with the planner

With the Gustavsberg bathroom planner, you can draw your bathroom layout and test what furniture and other products you would like to place there and see how they fit.

You will find the bathroom planner as well as inspiration and information about our wide range, for the complete bathroom, on our website.

Welcome to gustavsberg.com



